

# 2024 Survey on the Mental Health of LGBTQ+ Young People in Massachusetts



### **Acknowledgements:**

The Trevor Project's Research team expresses deep gratitude to all of the LGBTQ+ young people who participated in the survey and shared their insights. For the creation of this report, we would also like to extend our thanks to Antonia Clifford, Casey Pick, Fiona Hilton, Gabby Doyle, Jackson Budinger, Janson Wu, Marissa Cohnen, Mark Henson, Nathanio Strimpopulos, Nolan Scott, Paul Pham, Ryan Bernsten, Saurav Thapa, Tanner Mobley, and Zach Eisenstein for their contributions to the research.

### Suggested citation:

Nath, R., Matthews, D., Hobaica, S., Eden, T.M., Taylor, A.B., DeChants, J.P., Suffredini, K. (2025). 2024 U.S. National Survey on the Mental Health of LGBTQ+ Young People by State. West Hollywood, CA: The Trevor Project. www.thetrevorproject.org/survey-2024-by-state

### **Executive Summary**

The Trevor Project is the leading suicide prevention and crisis intervention organization for LGBTQ+ young people. Trevor produces original research that amplifies the experiences of LGBTQ+ young people and adds new knowledge and clinical implications to the suicide prevention field. Since 2019, The Trevor Project has published some of the largest and most diverse surveys of LGBTQ+ young people in the United States, providing critical insights into the public health crisis of suicide among LGBTQ+ youth, as well as data-driven ways to address it.

This report utilizes the data collected through **The Trevor Project's 2024 U.S. National Survey on the Mental Health of LGBTQ+ Young People**, which captured the experiences of more than 18,000 LGBTQ+ young people ages 13-24 across the United States in 2024 – and segments it across all 50 states, Puerto Rico, and Washington, D.C.

State by state, this report offers a unique and detailed look at mental health and suicide risk, access to care, impacts of anti-LGBTQ+ victimization and policies, and methods of support for LGBTQ+ youth – as described by a national sample of LGBTQ+ young people themselves.

These findings underscore the unique challenges faced by LGBTQ+ young people, a group that is disproportionately impacted by suicide not because of who they are, but because of how they are mistreated and stigmatized in society.

We published this report to equip fellow researchers, policymakers, educators, and other youth-facing professionals and organizations with the data they need to protect and uplift LGBTQ+ young people in their communities – and to help end the public health crisis of suicide, once and for all.

We extend a heartfelt gratitude to all the LGBTQ+ young people who bravely shared their experiences with us, and we hope this research helps make your state a safer, healthier, and more inclusive place for you to call home.

### - The Trevor Project



# Mental Health & Suicide Risk Among LGBTQ+ Young People in Massachusetts



LGBTQ+ young people are **not inherently prone** to higher suicide risk because of their sexual orientation or gender identity. Rather, they are placed at higher risk because of how they are **mistreated and stigmatized in society**.

### Suicide Risk

39%

of LGBTQ+ young people in Massachusetts seriously considered suicide in the past year, including 47% of transgender and nonbinary young people.

11%

of LGBTQ+ young people in Massachusetts attempted suicide in the past year, including 14% of transgender and nonbinary young people.

### **Anxiety & Depression**

68%

of LGBTQ+ young people in Massachusetts reported experiencing symptoms of anxiety, including 73% of transgender and nonbinary young people.

50%

of LGBTQ+ young people in Massachusetts reported experiencing symptoms of depression, including 58% of transgender and nonbinary young people.

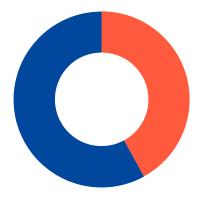
# Access to Care Among LGBTQ+ Young People in Massachusetts



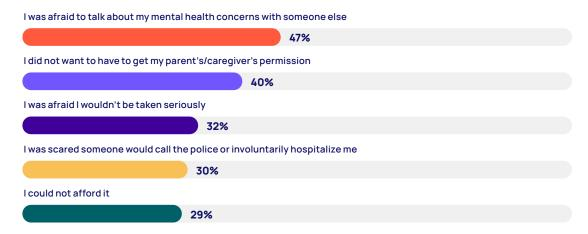
Despite the prevalence of anxiety, depression, and suicide risk among LGBTQ+ young people, over 40% were not able to access the mental health care they desired.

#### Access to Mental Health Care

- 42% Wanted but did not receive care
- **58%** Wanted and received care

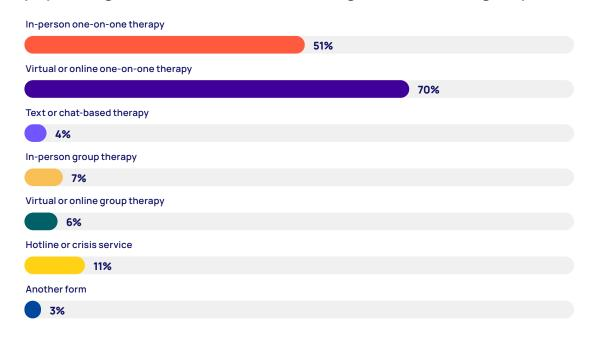


LGBTQ+ young people who wanted mental health care but were unable to get it cited the following top 5 reasons:



# Access to Care Among LGBTQ+ Young People in Massachusetts

LGBTQ+ young people able to access mental health care received psychological or emotional counseling in the following ways:



# Challenges Faced by LGBTQ+ Young People in Massachusetts



Research consistently finds that LGBTQ+ youth who have experienced anti-LGBTQ+ victimization — including being physically threatened or harmed, discriminated against, or subjected to conversion therapy — report significantly higher rates of attempting suicide.

20%

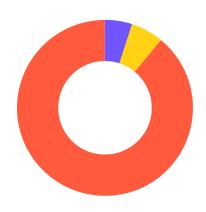
of LGBTQ+ young people in Massachusetts were physically threatened or harmed based on their sexual orientation or gender identity in the past year.

54%

of LGBTQ+ young
people in Massachusetts
experienced discrimination
based on their sexual
orientation or gender
identity in the past year.

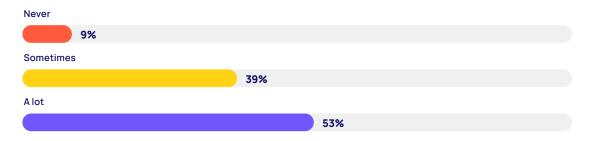
LGBTQ+ young people who reported being threatened with or subjected to conversion therapy:

- 90% Not threatened with or subjected to conversion therapy
- 6% Threatened with conversion therapy
- 5% Subjected to conversion therapy




# Challenges Faced by LGBTQ+ Young People in Massachusetts

LGBTQ+ young people who reported that recent politics negatively impacted their well-being:



Rates of bullying among LGBTQ+ young people in the past year:

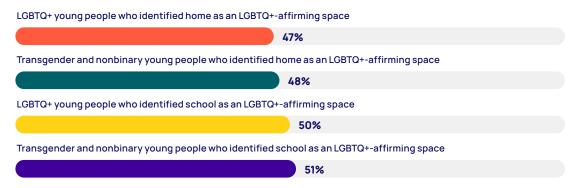


of LGBTQ+ young people reported that they or their family have considered leaving Massachusetts for another state because of LGBTQ+-related politics and laws, including 14% of transgender and nonbinary young people.

# Ways to Support LGBTQ+ Young People in Massachusetts

LGBTQ+ young people report lower rates of attempting suicide when they have access to affirming spaces and communities. They also need the people in their lives to better understand and support their identities and advocate for them.

### Affirming spaces among LGBTQ+ young people:



## Rates of LGBTQ+ young people who have felt support in the past year **from family**:



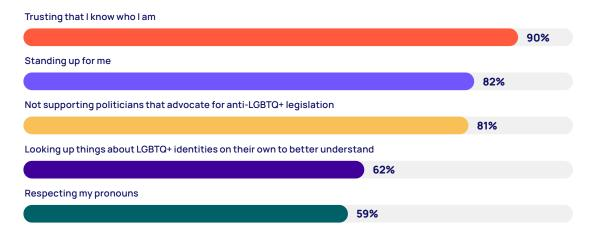
# Rates of LGBTQ+ young people who have felt support in the past year **from friends**:



# Ways to Support LGBTQ+ Young People in Massachusetts



LGBTQ+ young people reported the following top 5 actions as ways people in their life can best show their support and acceptance:



### **Demographics** in Massachusetts

### **Breakdown of Respondents' Demographics**

Sample size: N = 454





The Trevor Project is the leading suicide prevention organization for lesbian, gay, bisexual, transgender, queer, and questioning (LGBTQ+) young people.

We provide 24/7 crisis services for LGBTQ+ young people via a phone lifeline, text, and chat. We also operate innovative research, advocacy, public training, and peer support programs.



**Crisis Services** 



Peer Support



Research





**Education** and **Public Awareness** 

#### Methodology

A quantitative cross-sectional design was used to collect data through an online survey platform between September 13 and December 16, 2023. A sample of individuals ages 13 to 24 who resided in the United States, including its territories, was recruited via targeted ads on social media. No recruitment was conducted via The Trevor Project's website or social media channels. Respondents were defined as being LGBTQ+ if they identified with a sexual orientation other than straight/heterosexual, a gender identity other than cisqender, or both. In order to ensure a diverse sample, targeted recruitment was conducted to ensure adequate sample sizes with respect to geography, gender identity, and race/ethnicity. Qualified respondents completed a secure online questionnaire that included a maximum of 134 questions. The questionnaire was offered in English and Spanish. Questions on considering and attempting suicide in the past year were taken from the Centers for Disease Control and Prevention's Youth Risk Behavior Survey to allow for comparisons to their nationally representative sample. Some donut charts may not add up to 100% due to rounding. Please find the complete methodology at: www.thetrevorproject.org/survey-2024/#methodology

